

## Self-Contained Ice Machine Hollow Cube - 32kg/24h - 6kg Capacity

Ice Machines



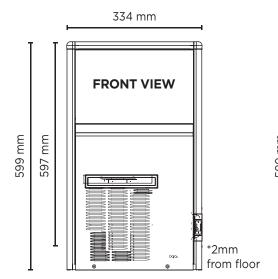


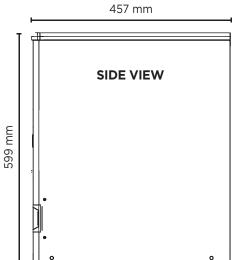


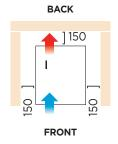


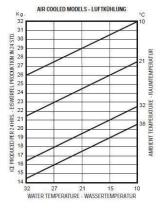
## Self-Contained Ice Machine Hollow Cube - 32kg/24h - 6kg Capacity

Ice Machines









## **Ice Dimensions**





SPECIFICATIONS				DIMENSIONS	
Model	IM0032HC-NR	Frequency	50Hz		External
Part Number	3935192	Power Supply	Single Phase		(mm)
Unit Weight	28kg	Plug Supplied	1 x 10A	Width	334
Packaged Weight	33kg	Plug Location	Rear, bottom left	Depth	457
Ambient Temperature	43°C	Water Consumption	3.8L/h	Height	599
<b>Energy Consumption</b>	5.95kWh/24h	Maximum Daily Production	32kg/24h		
Refrigeration Capacity	250W	Ice Type	Hollow Cube		Packaged
Refrigerant	R290	Storage Bin Capacity	6kg		(mm)
Current	1.4A	Warranty	5 Years Bromic Extra Care Warranty - Parts and Labour	Width	400
Electrical Voltage	230V			Depth	530
External height excludes legs Production is based on kg/24hr at 10°C air & 10°C water				Height	690